




GLOBE® ELECTRIC SANDWICH GRILLS

Be choosy — single or double grills, Bistro, mid-size or deluxe, smooth or grooved cooking plates, or both. The combinations are vast, and the value even better! Constructed of durable stainless steel with seasoned cast iron plates, Globe sandwich grills are lightweight, heavy-duty and portable, perfect for front or back of the house, whatever your operation needs.






Smooth, groovy or both



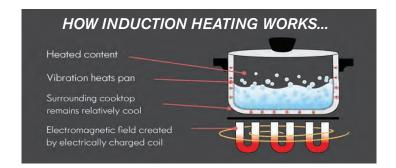


- ▶ Bistro Series 10" single and double sandwich grills "Bistro" refers to a small restaurant, but there is nothing small about the cooking power and options of this grill! All models come with matching top and bottom smooth or grooved plates. *Models: single grills GSG10, GPG10; Double grills GSGDUE10, GPGDUE10*
- ▶ Mid-size 14" x 10" sandwich grill The low-profile (7.5" high), ergonomic design, and your choice of matching top and bottom smooth or grooved plates, make this mid-size grill large on cooking options! *Models: GSG1410, GPG1410*
- Deluxe 14" single and double sandwich grills Not just deluxe in name, the deluxe grill has a large cooking surface, making it easy to prepare different items at the same time.

 Models: single grills GSG14D, GPG14D and GSGP14D (combo plate); double grills GSGDUE14D, GPGDUE14D and GSGPDUE14D (combo plate).



What makes induction heating cool? PRECISE TEMPERATURE



CONTROL — Cooking surface temperature is precisely controlled by the pot, system shuts down if pot is not large enough, empty or removed from heating surface.

PORTABLE AND LIGHT WEIGHT — Ideal for catering and display cooking, stores away easily.

SMOOTH, FLAT COOKING SURFACE — Doesn't heat to the point of burning spilled food, easily wipes clean.



▶ Induction Range (non-continuous use) — Perfect for food prep, or quick warm up! Stainless steel frame, 6 power levels up to 1800 watts, ceramic cooktop, proper pan detection and touch pad controls. Ferromagnetic cookware required. Model IR1800

Continuous Use Induction Range − 7 power levels up to 1800 watts — this model really brings the heat! Stainless steel construction, ceramic cooktop, proper pan detection and touch pad controls, easily prepare food and keep it warm all day. Ferromagnetic cookware required. Model GIR18



A-tisket a-tasket — boilers,



fryers and baskets...



7





ACCESSORIES

- 1 Baskets for fryers and boiler twin or single, chart below
- 2 Warming lamp bulb



- 3 Panini brush for sandwich grills
- 4 Panini scraper
- 5 Rice cooker lid









- 6 Inner bowl for rice cooker
- 7 Label holder with labels for soup warmer
- 8 Stainless steel soup warmer inner pot



BASKET SELECTION GUIDE				
Fryer Model	Basket Configuration	No. Baskets Required	Hook Location on Basket	Basket Part Number
PF10E	SMALL TWIN BASKETS For 10 lb. fryer	2		BASKET10
PF16E	TWIN BASKETS For 16 or 32 lb. fryer	2		BASKETTWIN1632
	SINGLE BASKET For 16 or 32 lb. fryer	1	П	BASKETLARGE1632
PF32E	TWIN BASKETS For 16 or 32 lb. fryer	4	Hook located under handle of basket	BASKETTWIN1632
	SINGLE BASKET For 16 or 32 lb. fryer	2		BASKETLARGE1632
	TWIN AND SINGLE BASKETS For 16 or 32 lb. fryer	2 & 1		BASKETTWIN1632 BASKETLARGE1632
PF10E	SMALL TWIN BASKETS For 10 lb. fryer	2		SMBASKET10
PF16E	TWIN BASKETS For 16 or 32 lb.	2		TMBASKET1632
	SINGLE BASKET For 16 or 32 lb. fryer	1		LGBASKET1632
	TWIN BASKETS For 16 or 32 lb. fryer	4		TMBASKET1632
PF32E	SINGLE BASKET For 16 or 32 lb. fryer	2	Newer feature — hook located	LGBASKET1632
	TWIN AND SINGLE BASKETS For 16 or 32 lb. fryer	2 & 1	on front of basket	TMBASKET1632 LGBASKET1632

Note: If unable to determine proper basket for your fryer, please contact Globe Customer Service at 800.347.5423

24" and 36" widths offer a generous cooking area. The 1/2" thick highly polished griddle plate and heat controls every 12" to 18" contribute to the precise heating capability of this unit.

Models GEG24 and GEG36



GLOBE® ELECTRIC GRIDDLES

Compact, energy-efficient, and durable. Stainless steel construction, dual thermostats with easy to use and easy to clean features such as a removable catch tray and seamless welding — Globe electric griddles will impress!









Cook up to 30 dogs at once, keeping them warm, tasty and ready to eat!



▶ Roll with it! — 11 rollers with individual heating elements, 360 degree rotation and separate temperature controls. Stainless steel construction and removable stainless steel catch tray ensure durability and ease of use and cleaning. Model RG30





